

Note: Please complete the form in black or blue ink. If you need more space for any of your answers, please attach a separate sheet. If an item does not apply, write 'not applicable'.

Guidelines for Operators Seeking Access to Australian Ports under Section 94 of the Fisheries Management Act 1991 are available to assist in the completion of this form. The Guidelines can be accessed on AFMA's website at www.afma.gov.au or by contacting AFMA.

PART A – Vessel Master's details

1. Name of the vessel Master	
2. Nationality Passport number	
3. Contact details Postal address	
	Postcode
Phone number Mobile/Satphone number Fax number Email address	
 PART B – Fishing Master's d 4. Name of the fishing Master 	etails
5. Nationality	

Passport number

PART C – Boat details

6. Name of boat

- 7. Boat type (use ISSCFV codes provided in the Guidelines)
- Boat dimensions (in metres)

Length:
Beam:
Draft:

 Description of boat (including details of any external identification or markings, colour scheme, gross register tonnage and regional fisheries management organisation (RFMO) ID number, if applicable)



Please attach a photograph of the boat.

10. International Maritime Organization (IMO) ID number

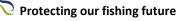


- **11.** International radio call sign
- **12.** Current flag State(s) (use ISO 3166-1 alpha-3 codes provided in the Guidelines)
- **13.** Certificate of Registry ID number



15. Previous flag State(s) (use ISO 3166-1 alpha-3 codes provided in the Guidelines)

16. Boat home port





17. Vessel Monitoring System (VMS)

Note: It is a condition of a Port Permit that the boat must carry and operate an AFMA type-approved VMS on the boat at all times whilst in Australian jurisdiction, unless AFMA has approved other arrangements for monitoring the position of the boat.

Does the boat have a VMS?

No	
Yes	
If Yes	s, is it National 🗌 or RFMO 🗌 or both 🔲
18. Type	of VMS unit
VMS	unit ID number
Ø	Please attach both the completed Data Network Identifer Download (DNID) Agreement Form and Inmarsat Distress Alert (IDA) Contact Details Form.
	ber of crew bers onboard
0	Please attach a crew list giving the name,

Please attach a crew list giving the name, nationality, passport number and date of birth of each crew member.

PART D – Port details

20	Give details	of the ports to whic	h access is requested
a)	Port Name		
		Estimated Date	
Arrival	Estimated Time		
	. .	Estimated Date	
Departure	Estimated Time		
	Reason(s) for	r port access	

b) Port Name

TORTName		
A muit co l	Estimated Date	
Arrival	Estimated Time	
Departure	Estimated Date	
Departure	Estimated Time	

)	Port Name			
		Estimated D	ite	
	Arrival	Estimated Ti	ne	
		Estimated D	ite	
	Departure	Estimated Ti	ne	
	Reason(s) fo	or port access		
1	last part of	coll		
	Last port of			
		arture		
	Date of dep	artare		
	Date of dep			

PART E – Fishing authorisations held

23. Details of fishing authorisations held

- a) Authorisation type Authorisation ID number Issuing authority Date of expiry
- b) Authorisation type Authorisation ID number Issuing authority Date of expiry

24. Area and scope of authorisations

25. Species and quota authorised (use FAO species codes provided in the Guidelines)

26. Fishing gear authorised (use ISSCFG codes provided in the Guidelines)

Г





			_	
PART	$\mathbf{F} = 3$	Specie	es info	rmation

27. Total fish species and products on board including the form of the product e.g. whether processed and if so, how (use FAO species codes provided in the Guidelines)

28. Catch location

29. Processed weight and equivalent live weight

30. Type and quantity of catch to be offloaded

PART G – Transhipment information

- **31.** Details of relevant transhipment authorisations
- a) Authorisation type Authorisation ID number Issuing authority Date of expiry
- b) Authorisation type Authorisation ID number Issuing authority Date of expiry

32. Transhipment concerning donor boat(s)

Note: Where there have been transhipments concerning more than one donor boat, please provide details on a separate sheet and attach.

Date of transhipment	
Location of	
transhipment	
Name of donor boat	
Flag State of donor boat	
(use ISO 3166-1 alpha-3	
codes provided in the	
Guidelines)	
Certificate of Registry ID	
number of donor boat	
Species transhipped	
including the form of	
the product e.g. whether processed and	
if so, how (use FAO	
species codes provided	
in the Guidelines)	
in the Guidelines/	

Catch location Total quantity transhipped

PART H – Vessel owner's details

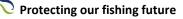
33. Name of the vessel owner

34. Postal address

Postcode

PART I – Beneficial owner's details


35. Name of the beneficial owner





Application for a Port Permit

36. Postal address	Phone number
	Mobile number
	Fax number
Postcode	Email address
PART J – Vessel operator's details	PART M – Declaration by Agent/Applicant
37. Name of the vessel operator	IMPORTANT
	Please read "Who can sign this form' on page 5 before
	completing this Declaration.
38. Postal address	Giving false or misleading information is a serious offence. I, the Agent detailed in PART K or the Applicant detailed in
	PART L:
	a) apply for the grant of a Port Permit in respect of the bo
Postcode	described in PART C, and
	b) declare that the information provided on this form is, to
PART K – Agent's details	the best of my/our knowledge, true and correct.
	Signature
39. Name of Agent	
	Date
10 Contact dataile	Full Name
40. Contact details Postal address	
	Position held (if applicable)
Postcode	
	In the presence of (Full name of Witness)
Phone number	Signature
Mobile number	of Witness
Fax number	
Email address	
	Checklist of attachments
PART L – Applicant's details	The attachments to this application are:
41. Name of Applicant	Photograph of the boat clearly showing any external
	identification and distinguishing markings/symbols
42. Contact details	Data Network Identifer Download (DNID)
Postal address	Agreement Form
	Inmarsat Distress Alert (IDA) Contact Details Form
	Crew List
Postcode	





Guidance notes for completing this form

This form should be completed to apply for a Port Permit to allow a foreign fishing boat to enter a Commonwealth port.

There is a fee associated with the application for a Port Permit.

What you need to do

Post, fax or email this completed form along with the required attachment(s) to:

Australian Fisheries Management Authority Box 7051 Canberra Business Centre ACT 2610 Fax: +61 2 6225 5440 Email: portpermit@afma.gov.au

Who can sign this form?

Any person acting on behalf of the operators of the foreign fishing boat specified in PART C, and by signing this form they represent having authority of the operators of the specified foreign fishing boat.

